## Teach Your Kid to Drive Come Home Alive: The Essential Guide to Keeping Your Teen Safe on the Road

As your teenager approaches driving age, it's a pivotal moment filled with both excitement and trepidation. While the freedom and independence behind the wheel can be exhilarating, it's crucial to prioritize safety and instill responsible driving habits from the get-go. "Teach Your Kid to Drive Come Home Alive" is the ultimate guide to equipping your teen with the knowledge, skills, and mindset they need to navigate the road with confidence and minimize risks.

# 

#### Chapter 1: Laying the Foundation



#### Teach Your Kid To Drive & Come Home Alive! by Lin Pardey

****	5 out of 5	
Language	: English	
File size	: 350 KB	
Text-to-Speech	: Enabled	
Screen Reader	: Supported	
Enhanced typesetting : Enabled		
Word Wise	: Enabled	
Print length	: 100 pages	
Lending	: Enabled	
	<b>v</b>	
FRE	DOWNLOAD E-BOOK	PDF

**Starting Early:** Begin fostering positive driving attitudes and habits well before your teen gets behind the wheel. Talk about road safety, discuss real-life scenarios, and emphasize the importance of responsibility.

**Setting Expectations:** Establish clear rules and expectations regarding driving privileges, including age restrictions, curfew, restrictions on passengers, and consequences for breaking the rules.

**Graduated Driver Licensing:** Implement a gradual approach to driving, starting with supervised practice in low-risk environments and gradually increasing driving time and complexity.

#### **Chapter 2: Teaching the Basics**




**Vehicle Basics:** Teach your teen the fundamentals of operating a vehicle, including basic controls, safety features, and routine maintenance checks.

**Vehicle Dynamics:** Explain the principles of vehicle movement, traction, braking, and cornering. Emphasize the importance of understanding how the vehicle responds in different situations.

**Safe Driving Techniques:** Cover defensive driving strategies, such as maintaining a safe following distance, scanning for potential hazards, and recognizing and avoiding distractions.

#### **Chapter 3: Developing Essential Skills**




**Hazard Perception:** Train your teen to identify and respond to hazardous situations, such as pedestrians, cyclists, road debris, and weather conditions.

**Risk Assessment:** Teach your teen how to assess driving situations and make informed decisions based on potential risks and consequences.

**Maneuvering Skills:** Practice essential driving maneuvers, including parking, reversing, and merging in different traffic scenarios.

#### **Chapter 4: Navigating Complex Situations**



**Night Driving:** Address the challenges and risks of driving at night, including reduced visibility, driver fatigue, and impaired judgment.

**Expressway Driving:** Teach your teen the unique considerations and safety precautions for driving on highways and freeways.

**Distracted Driving:** Emphasize the dangers and legal consequences of distracted driving, including texting, talking on the phone, and using

electronic devices.



#### Chapter 5: Building Confidence and Mindset

**Goal Setting:** Encourage your teen to set realistic driving goals and track their progress toward becoming a safer and more competent driver.

**Positive Reinforcement:** Provide positive feedback and praise your teen's efforts and improvements, fostering their confidence and motivation.

**Continuous Learning:** Emphasize the importance of ongoing learning and improvement throughout your teen's driving career.

**Chapter 6: Safety Beyond the Wheel** 




Vehicle Maintenance: Teach your teen basic car maintenance tasks, such as checking fluids, tires, and brakes, to ensure their vehicle is always in safe condition.

**Roadside Emergencies:** Prepare your teen for potential roadside emergencies, including changing a tire, jumpstarting a car, and reporting accidents.

Aftermath of an Accident: In the unfortunate event of an accident, educate your teen on the legal and safety protocols, including contacting emergency services and exchanging information. Teaching your teenager to drive is a significant responsibility and an opportunity to instill lifelong driving safety habits. By following the comprehensive guidance outlined in "Teach Your Kid to Drive Come Home Alive," you can equip your teen with the knowledge, skills, and mindset they need to navigate the road confidently, minimize risks, and enjoy the freedom and independence of driving.

Remember, the ultimate goal is not only to teach your teen to drive a car but to empower them to become responsible, aware, and safe drivers who prioritize their well-being and the safety of others on the road.



Teach Your Kid To Drive & Come Home Alive! by Lin Pardey

🚖 🚖 🚖 🚖 👌 5 out of 5		
Language	: English	
File size	: 350 KB	
Text-to-Speech	: Enabled	
Screen Reader	: Supported	
Enhanced typesetting : Enabled		
Word Wise	: Enabled	
Print length	: 100 pages	
Lending	: Enabled	





### Unveiling the World of Tequila: A Collector's Guide to Tequila Aficionado Magazine April 2024

: Prepare to embark on a tantalizing journey into the extraordinary world of tequila with the highly anticipated April 2024 issue of Tequila Aficionado Magazine. This...



# Hazel McCallion and the Development of Mississauga: A Transformative Journey

: The Matriarch of Mississauga Hazel McCallion, affectionately known as "Hurricane Hazel" for her unwavering determination and leadership, served as the mayor of...